

30 May 2024

2024 Annual General Meeting – Chairman and CEO speeches

San Francisco area-based Life360, Inc. (Life360 or the Company) (ASX: 360) will today hold its 2024 Annual General Meeting.

Meeting details

The Annual General Meeting will be by way of a virtual meeting which will be held electronically via webcast and an online voting platform. The meeting will take place at 9.30am (Sydney time) today on 30 May 2024 (4.30pm San Francisco time on 29 May 2024).

Shareholders and other interested parties are able to join the virtual AGM here. Meeting ID: 365-203-827.

Speeches and Presentations

Accompanying commentary and the presentations from Chairman John Philip Coghlan and Co-Founder and Chief Executive Officer, Chris Hulls, are attached.

Earnings Guidance

The CEO presentation includes the following earnings guidance:

Life360 has maintained the FY24 earnings guidance included in the Q1'24 results announcement released on 10 May 2024 (AEST)/9 May (U.S. PT).

Authorisation

Chris Hulls, Director, Co-Founder and Chief Executive Officer of Life360 authorised this announcement being given to ASX.

About Life360

Life360 delivers peace of mind for families of all types. The company's category leading mobile app and Tile tracking devices help members protect the people, pets and things they care about most, with a range of services including location sharing, safe driver reports, and crash detection with emergency dispatch. Life360 is based in San Mateo and has approximately 66 million monthly active users (MAU) located in more than 150 countries. For more information, please visit life360.com and Tile.com.

Contacts

For Australian investor enquiries: Jolanta Masojada, +61 417 261 367, jmasojada@life360.com

For U.S. investor enquiries: investors@life360.com

For Australian media enquiries: Giles Rafferty, +61 481 467 903 grafferty@firstadvisers.com.au

For U.S. media enquiries: press@life360.com

Life360's CDIs are issued in reliance on the exemption from registration contained in Regulation S of the US Securities Act of 1933, as amended ("Securities Act") for offers of securities which are made outside the US. Accordingly, the CDIs, have not been, and will not be, registered under the Securities Act or the laws of any state or other jurisdiction in the US. As a result of relying on the Regulation S exemption, the CDIs are 'restricted securities' under Rule 144 of the Securities Act. This means that you are unable to sell the CDIs into the US or to a US person who is not a QIB for the foreseeable future except in very limited circumstances until after the end of the restricted period, unless the re-sale of the CDIs is registered under the ASX. This designation restricts any CDIs from being sold on ASX to US persons excluding QIBs. However, you are still able to freely transfer your CDIs on ASX to any person other than a US person who is not a QIB. In addition, hedging transactions with regard to the CDIs may only be conducted in accordance with the Securities Act.

This press release does not constitute an offer to sell or the solicitation of an offer to buy any securities. Any offers, solicitations or offers to buy, or any sales of securities will be made in accordance with the registration requirements of the Securities Act. This announcement is being issued in accordance with Rule 135 under the Securities Act.

Forward-looking statements

This announcement and the accompanying commentary and presentation from the Chairman and Co-Founder and CEO contain forward-looking statements within the meaning of the Private Securities Litigation Reform Act of 1995. Life360 intends such forward-looking statements to be covered by the safe harbor provisions for forward-looking statements contained in Section 21E of the Securities Exchange Act of 1934, as amended. These forward-looking statements include, but are not limited to, statements regarding Life360's growth strategy and business plan and the Company's ability to effectively manage its growth and meet future capital requirements: the Company's expectations regarding future financial performance, including its expectations regarding its revenue, revenue growth, EBITDA, adjusted EBITDA, operating cash flow and cash, cash equivalents and restricted cash balances, and the Company's ability to achieve or maintain future profitability: the Company's ability to further penetrate its existing member base, maintain and expand its member base and increase monetization of its member base; the Company's ability to expand internationally and the significance of its global opportunity: the Company's ability to anticipate market needs or develop new products and services or enhance existing products and services to meet those needs; and the Company's ability to increase sales of its products and services. The words "anticipate", "believe", "expect", "project", "predict", "will", "forecast", "estimate", "likely", "intend", "outlook", "should", "could", "may", "target", "plan" and other similar expressions can generally be used to identify forward-looking statements. Indications of, and guidance or outlook on, future earnings or financial position or performance are also forwardlooking statements. Investors and prospective investors are cautioned not to place undue reliance on these forward-looking statements as they involve inherent risk and uncertainty (both general and specific) and should note that they are provided as a general guide only and should not be relied on as an indication or guarantee of future performance. There is a risk that such predictions, forecasts, projections and other forward-looking statements will not be achieved. Subject to any continuing obligations under applicable law, Life360 does not undertake any obligation to publicly release the result of any revisions to these forward-looking statements to reflect events or circumstances after the date of this announcement, to reflect any change in expectations in relation to any forward-looking statements or any change in events, conditions or circumstances on which any such statements are based.

Although Life360 believes that the expectations reflected in the forward-looking statements and the assumptions upon which they are based are reasonable, Life360 can give no assurance that such expectations and assumptions will prove to be correct and, actual results may vary in a materially positive or negative manner. Forward-looking statements are subject to known and unknown risks, uncertainty, assumptions and contingencies, many of which are outside Life360's control, and are based on estimates and assumptions that are subject to change and may cause actual results, performance or achievements to differ materially from those expressed or implied by such statements. Factors that could cause actual results to differ materially from those in the forward-looking statements include risks related to the preliminary nature of financial results, risks related to Life360's business, market risks, Life360's need for additional capital, and the risk that Life360's products and services may

not perform as expected, as described in greater detail under the heading "Risk Factors" in Life360's ASX and Securities and Exchange Commission ("SEC") filings, including its Annual Report on Form 10-K filed with the SEC on February 29, 2024, Quarterly Report on Form 10Q filed with the SEC on May 10, 2024 and other reports filed with the SEC. To the maximum extent permitted by law, responsibility for the accuracy or completeness of any forward-looking statements whether as a result of new information, future events or results or otherwise is disclaimed. This announcement should not be relied upon as a recommendation or forecast by Life360. Past performance information given in this document is given for illustrative purposes only and is not necessarily a guide to future performance and no representation or warranty is made by any person as to the likelihood of achievement or reasonableness of any forward-looking statements, forecast financial information, future share price performance or any underlying assumptions. Nothing contained in this document nor any information made available to you is, or shall be relied upon as, a promise, representation, warranty or guarantee as to the past, present or the future performance of Life360.

Chairman and CEO's Speeches and Presentations

John Philip Coghlan - Chairman

Slide 1

Good afternoon to our U.S. investors and good morning to our Australian investors. Welcome to the 2024 Annual General Meeting of Life360 Inc.

My name is John Philip Coghlan and I am the Chairman of Life360. On behalf of the Board, it is my pleasure to address shareholders at Life360's fifth AGM since listing on the ASX in 2019.

Today we are very pleased to welcome those of you participating online through our virtual meeting platform provided by Lumi. This allows shareholders, proxies and guests to attend the meeting virtually. All attendees can watch a live webcast of the meeting. In addition, shareholders and proxies have the ability to ask questions and submit votes.

We have decided to hold a virtual meeting once again in 2024 to allow participation and engagement amongst our security holders, wherever they may be.

Slide 2

It is now after 4:30pm in San Mateo, California on May 29 and correspondingly after 9:30am in Sydney, Australia on May 30.

I have been advised by our inspector of election, Computershare Trust Company, N.A, that proxies have been received in respect of a total number of outstanding shares that constitute a quorum for the matters to be considered at this meeting. I therefore declare this AGM open and welcome each of you to the virtual platform.

Before I proceed with the business of the Meeting, I would like to introduce my fellow Directors. In the US are:

Chris Hulls, our CEO and Co-Founder, and an Executive Director;

Alex Haro; a Co-Founder and Non-Executive Director;

Brit Morin; Independent Non-Executive Director;

Mark Goines; Independent Non-Executive Director; and Chairman of the Remuneration and Nomination Committee.

Randi Zuckerberg; Independent Non-Executive Director;

CJ Prober; a Non-Executive Director;

In Australia are:

James Synge; Independent Non-Executive Director; and

David Wiadrowski; Independent Non-Executive Director, and Chairman of the Audit and Risk Committee.

Also attending today are Russell Burke, our Chief Financial Officer, Susan Stick, our General Counsel, and our auditor Joseph Prast from Deloitte.

The agenda for the Meeting today will be as follows:

Firstly, I will give a short address on Life360's performance for the 2023 fiscal year and an overview of the company's strategy.

This will be followed by a presentation from our CEO Chris Hulls.

I will then outline the meeting procedures and continue to the formal items of business.

Life360's mission is to keep people close to the ones they love. During 2023 we made significant progress towards achieving this mission, with meaningful enhancements to our members' experience, including continued benefits from the Tile acquisition. We now show users what their family members are up to, whether they're driving, walking or cycling, and we put pets and other valuables on the Life360 map. We are very proud that we deliver the peace of mind that comes with our location sharing and safety features to more than 66 million Monthly Active Users across the globe as of March 2024. 2023 was a pivotal year for the Company as we leveraged our growth and scale to significantly reduce our net loss, and achieve positive operating cash flow and Adjusted EBITDA.

Slide 3

Life360 met or exceeded all of the guidance metrics we provided to the market for 2023. Revenue growth of 33% to \$304.5 million, benefited from continued strong momentum in our subscription business, with revenue increasing 44% year-on-year. At the same time, GAAP operating expenses increased just 4% YoY, and reduced 1% YoY when excluding variable sales commissions, reflecting a disciplined approach to cost.

The strong revenue growth combined with cost restraint ,underpinned a greater than \$60 million yearon-year improvement in each of net loss, EBITDA and Adjusted EBITDA to \$(28.2) million, \$(20.8) million and \$20.6 million respectively. A similar \$60 million improvement in operating cash flow delivered the first full year of positive cash flow of \$7.5 million.

Life360's balance sheet is strong, finishing the 2023 year with cash, restricted cash and cash equivalents of \$70.7 million.

Slide 4

During 2023 Life360 progressed against the strategic objectives designed to cement our market-leading position in family safety and security.

Our strategy to grow our audience delivered a 26% YoY uplift in Monthly Active Users to more than 61 million at December 2023. International growth was particularly strong, increasing 40% YoY, with a record number of international MAU additions.

Our goal to drive membership resulted in a 21% YoY increase in global Paying Circles to 1.8 million. This outcome is particularly impressive in the context of U.S. price increases which helped lift Global ARPPC by 25% YoY, and reflects the loyalty and engagement of our membership base.

Our strategy to expand internationally saw Paying Circles outside of the U.S. increase 43% YoY, with a particularly strong performance from the predominantly English-speaking countries of Canada, the UK and Australia. We launched our U.S. model of Triple Tier Membership in the UK in October 2023, and in Australia and New Zealand in April 2024, with encouraging early results.

Finally, our focus on maintaining financial discipline while continuing to invest for growth underpinned the 33% YoY increase in revenue, and the achievement of positive Adjusted EBITDA.

Chris will outline in his address the initiatives underway in 2024 to deliver on our ambitious aspirations for the Company.

Slide 5

At Life360, our mission is to keep people close to the ones they love. Our Environmental, Social and Governance (ESG) initiatives reflect our commitment to simplifying family safety and security.

Slide 6

During the year we dispatched almost 39,000 ambulances, and protected more than 300 billion miles with Life360 crash detection. The user testimonials we receive on a daily basis show the real-world impact of our digital services.

Slide 7

I would like to express my gratitude to my fellow Board members for their invaluable contributions to Life360 over the past year. Shareholders and employees are great beneficiaries of their wise counsel and dedication. I would also like to extend my appreciation to you, our shareholders, for your ongoing support of the Company.

Finally, on behalf of the Board I thank our talented colleagues for their hard work and commitment to excellence. In particular, I acknowledge Chris Hulls and his entire leadership team for creating a culture of innovation, creativity and collaboration. Their vision for a fully integrated and differentiated family safety and location platform drives the many growth opportunities that lie ahead for our Company.

I'll now hand over to Chris Hulls who will provide an update on the company's performance.

Chris Hulls – Co-Founder and CEO

Slide 8

Thanks John. Good morning to our shareholders and thank you for joining us today. I am pleased to be able to provide you with a brief business update and illustrate how Life360 continues to deliver against our strategic objectives. We are already a beloved app for families to keep track of their kids' safety, and our goal is to become the number one brand that makes everyday life better for families at all life stages.

Slide 9

John mentioned earlier that in 2023 we delivered 26% year-on-year growth in MAU. We delivered accelerating momentum in the first quarter of 2024, with year-on-year growth of 31%, and record net additions for a first quarter. Our current international Triple Tier markets of focus - Canada, the UK and Australia - all performed strongly in 2023, and continue to do so in the first quarter of 2024.

Slide 10

During 2023 Global Paying Circles increased 21% year-on-year, a very good outcome in the context of the significant price increases we implemented in the U.S. Global Average Revenue Per Paying Circle was 25% higher year-on-year. Together these drivers underpinned a 52% year-on-year increase in core Life360 subscription revenue, which delivered ahead of guidance. We've seen continued strong momentum in Paying Circles in the first quarter of 2024 across both U.S. and International markets with 21% year-on-year growth, and record net additions for a first quarter.

Slide 11

These strong metrics are reflected in the continued strong growth of Life360's recurring revenue. Since our Australian IPO in May 2019, Life360's Annualized Monthly Revenue has more than quadrupled to \$274 million, and we have seen a further 19% YoY uplift in March 2024.

Slide 12

Before I outline our strategic initiatives for 2024, I'd like to provide a glimpse into our long-term aspirational goals. Given our user base and the role our product plays in our members' lives, we're

being intentional about where we're headed for the future. We aim to be the number one brand to make everyday life better for families of all stages. As we grow our relevance to an ever-broader range of families, we see opportunities to significantly increase our Monthly Active User base, deliver our first billion dollars of revenue through innovation in our business, and progress on our pathway to significant EBITDA margins.

Slide 13

During FY24 we are focused on four key initiatives:

Growing our audience is about continuing to build on our very large existing base of more than 66 million Monthly Active Users. The growth momentum of this user base has primarily been fuelled by organic word of mouth, and we are investing in product experiences that encourage our members to tell other people about Life360. In addition, we are developing new features that give members more reasons to engage with the app, using our vast data resources to provide insights that make family life easier. We're also investing in marketing to cement Life360's position as the recognized brand leader for everyday family life. Finally, our international expansion remains core to our growth strategy.

Scaling paid offerings includes a focus on growing both paid subscriptions and the number of Tile devices in use. We see these as two sides of a connected experience that helps us address the needs of members at all life stages. Examples include adult children who are worried about aging parents, and pet parents concerned about their furry loved ones. We are very excited about the ways in which Tile devices can expand our use cases and allow us to deliver more value to members. Work is underway on the first new Tile release since the acquisition. We continue to see a large international growth opportunity for subscriptions and Tile device sales. Our Triple Tier offering launched in the UK in October 2023 and in Australia and New Zealand in April 2024.

Creating new revenue streams involves building new growth opportunities that benefit from our enormous free user base of 66 million MAU. Earlier this year we announced the creation of a new advertising revenue stream that we believe offers partners valuable reach to these free users. We have consistently spoken of the potential that our investment in the core user experience, and the scaling of our MAU base, would provide for the future. We are encouraged by the success of early testing and see the opportunity to deliver an attractive platform to advertisers, while continuing to provide a great user experience.

Expanding profitability reflects our commitment to delivering profitable growth. In my report a year ago, I outlined how Life360 was at a pivotal point to leverage scale in the cost base and deliver a path to profitability. Our disciplined approach to cost in FY23 and continued strong revenue momentum, combined to deliver our first full year of positive Adjusted EBITDA. This ongoing approach underpins our expectation of a trajectory to positive EBITDA in FY25, and ultimately strong EBITDA margins.

Slide 14

Finally turning to our earnings guidance.

Life360 has maintained the FY24 earnings guidance included in the Q1'24 results announcement released on 10 May 2024 (AEST)/9 May (U.S. PT).

2024 Annual General Meeting

30 May 2024 9.30am AEST/ 29 May 2024 4.30pm US PT





Chairman's Address

John Philip Coghlan



CHAIRMAN'S ADDRESS

FY23 Results Summary

Delivering on growth

\$M	FY22	FY23	Change	% ch YoY	FY23 Guidance
Revenue (GAAP)					
Subscription	153.3	220.8	67.5	+44%	
Hardware	47.9	58.2	10.3	+21%	
Other	27.1	25.5	(1.6)	(6)%	
Total revenue (GAAP)	228.3	304.5	76.2	+33%	300-310
Annualized Monthly Revenue (AMR) (1)	224.4	274.1	49.6	+22%	
Operating expenses (GAAP)	243.0	252.6	9.6	+4%	
Net loss (GAAP)	(91.6)	(28.2)			
EBITDA (Non-GAAP) (2)	(85.2)	(20.8)			
Adjusted EBITDA (Non-GAAP) (2)	(40.1)	20.6			12-16
Cash and cash equivalents (3)	90.4	70.7			
Operating cash flow	(57.1)	7.5	64.6		0-5

Note: Tables may not add due to rounding

(1) AMR includes the annualized monthly value of subscription, data and partnership agreements. All components of these agreements that are not expected to recur are excluded

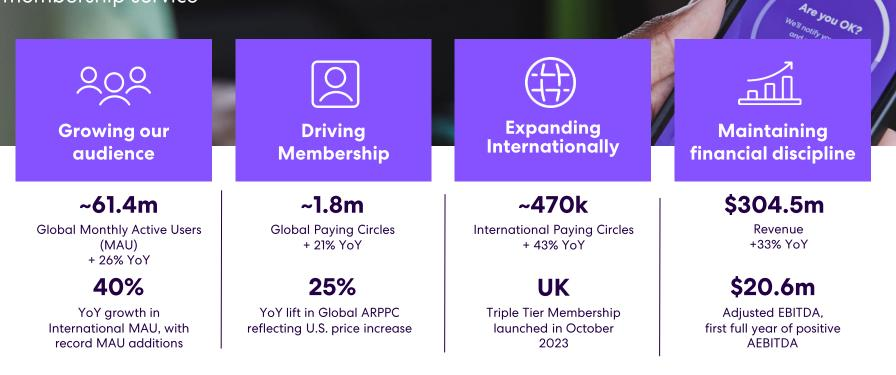
(2) Adjusted EBITDA was previously referred to as Underlying EBITDA. For definitions of EBITDA and Adjusted EBITDA and the use of these non-GAAP measures, as well as a reconciliation of Net Loss to EBITDA and Adjusted EBITDA see Appendix 1

(3) Cash and cash equivalents includes Restricted Cash



CHAIRMAN'S ADDRESS FY23 Achievements

Cementing our position as the market-leading family safety membership service



e detected motion on your ph

that felt like a car crash

CHAIRMAN'S ADDRESS

Environmental, Social & Governance Initiatives



Further information on Life360's ESG initiatives is included in the 2023 Annual Report



CHAIRMAN'S ADDRESS

FY23 User Metrics

Connecting families and saving lives

"If you are on the fence about getting your family on life360 premium, let me put this out there. No authorities or medical personnel had the time or ability to contact us the day of Lynley's accident. Life360 did right away and sent help. Go ahead and spend the extra money just in case. It makes a difference. #life360"

Life360 User

[[]]

38,577

1,808,798

/!\

Help alerts sent Ambulances dispatched Miles driven with Life360 Crash

Detection

305 billion

नि

Safe arrival notifications

35 billion

Monthly active Tile devices

9.9M+

Tile "Items Left Behind" smart alerts

32.9M

Bluetooth location updates

610 billion

×

Chairman's Address

John Philip Coghlan



CEO's Address

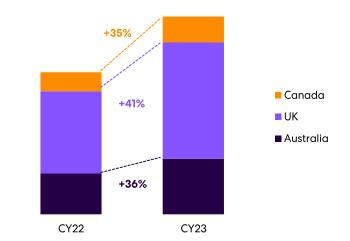
Chris Hulls



CEO ADDRESS FY23 global MAU growth of 26% YoY

Life360 Core Monthly Active Users (MAU)(M)

International Triple Tier launch countries MAU



US International

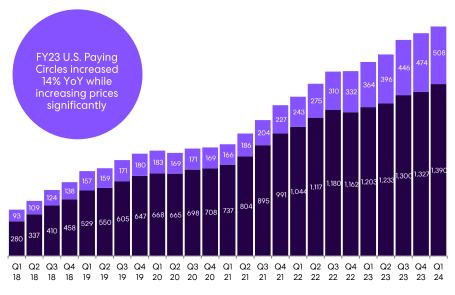
Note: Numbers may not add due to rounding.



CEO ADDRESS

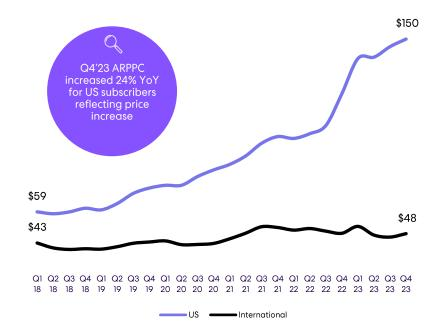
Paying Circle and ARPPC growth

Paying Circles by geography (000s)*



US International

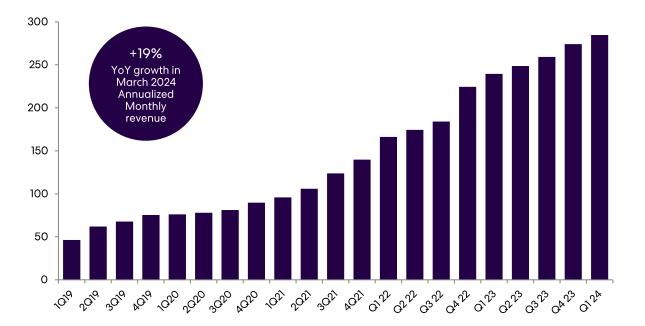
Average Revenue Per Paying Circle (ARPPC) (\$)



BUSINESS UPDATE

AMR has more than quadrupled since our IPO in May 2019

Quarterly Annualized Monthly Revenue (\$M)*



*Annualized Monthly Revenue (AMR) is a financial measure used by the Company to identify the annualized monthly value of active customer agreements at the end of a reporting period. AMR includes the annualized monthly value of subscription, data and partnership agreements. All components of these agreements that are not expected to recur are excluded



CEO ADDRESS

The aspirational goals that drive our strategy



Brand for everyday family life

150M+

Monthly Active Users

\$1B+

25%+

EBITDA margins

Note: Long-term targets are not projections; they are goals and are forward-looking, subject to significant business, economic, regulatory and competitive uncertainties and contingencies, many of which are beyond the control of the Company and its management, and are based upon assumptions with respect to future decisions, which are subjecttochange. Actual results will vary and those variations may be material. For discussion of some of the important factors that could cause these variations, please consult the "Risk Factors" section in our most recent Annual Report on Form 10-Q and other filings with the SEC. Nothing in this presentation should be regarded as a representation by any person that these goals will be achieved and the Company undertakes no duty to update its goals

12

CEO ADDRESS
2024 Key Initiatives

 $\overset{\circ}{\sim}\overset{\circ}{\sim}\overset{\circ}{\sim}$

Grow our audience



Scale paid offerings



Create new revenue streams



Expand profitability

2024 Annual General Meeting | May 2024

Earnings Guidance

Life360 has maintained the FY24 earnings guidance included in the Q1'24 results announcement released on 10 May 2024 (AEST)/9 May (U.S. PT)



APPENDIX 1

Non-GAAP Financial Measures

\$M	Year ended December 31,		
	2022	2023	
Net loss	(91.6)	(28.2)	
Add (deduct):			
Convertible notes fair value adjustment	(1.8)	0.7	
Derivative liability fair value adjustment (1)	(1.3)	0.1	
Provision for income taxes	0.3	0.6	
Depreciation and amortization (2)	9.2	9.1	
Other income, net	-	(3.2)	
EBITDA	(85.2)	(20.8)	
Stock-based compensation	34.7	38.5	
Form 10 transaction costs	3.8	-	
Acquisition and integration costs	11.9	-	
Workplace restructuring costs (3)	-	4.0	
Write-off of obsolete inventory (4)	-	0.9	
Adjustment in connection with membership benefit (5)	-	(2.2)	
Warehouse relocation costs	_	0.1	
Gain on revaluation of contingent consideration	(5.3)	_	
Adjusted EBITDA	(40.1)	20.6	

(1) To reflect the change in value of the derivative liability associated with the July 2021 Convertible Notes

(2) Includes depreciation on fixed assets and amortization of acquired intangible assets

(3) Relates to workplace restructuring costs in connection with the workplace restructure announced on January 12, 2023

(4) Relates to the write-off of raw materials that have no alternative use to the Company following the decision to halt development

(5) Relates to an adjustment recorded in the current period to reduce product costs recorded to cost of revenue in connection with the discontinuation of certain battery related membership benefits

We collect and analyze operating and financial data to evaluate the health of our business, allocate our resources and assess our performance.

EBITDA and Adjusted EBITDA

In addition to total revenue, net loss and other results under GAAP, we utilize non-GAAP calculations of earnings before interest, taxes, depreciation and amortization ("EBITDA") and adjusted earnings before interest, taxes, depreciation and amortization ("Adjusted EBITDA"). EBITDA is defined as net loss, excluding (i) convertible notes and derivative liability fair value adjustments, (ii) provision for income taxes, (iii) depreciation and amortization and (iv) other income, net. Adjusted EBITDA is defined as net loss, excluding (i) convertible notes and derivative liability fair value adjustments, (ii) provision for income taxes, (iii) depreciation and amortization, (iv) other income, net, (v) stock-based compensation, (vi) Form 10 transaction costs, (vii) acquisition and integration costs, (viii) workplace restructuring costs, (ix) inventory write-offs, (x) adjustment in connection with membership benefit, (xi) warehouse relocation costs and (xii) gain on revaluation of contingent consideration.

The above items are excluded from EBITDA and Adjusted EBITDA because these items are non-cash in nature, or because the amount and timing of these items are unpredictable, are not driven by core results of operations and render comparisons with prior periods and competitors less meaninaful. We believe EBITDA and Adjusted EBITDA provide useful information to investors and others in understanding and evaluating our results of operations, as well as providing useful measures for period-to-period comparisons of our business performance. Moreover, we have included EBITDA and Adjusted EBITDA in this media release because they are key measurements used by our management team internally to make operating decisions, including those related to operating expenses. evaluate performance, and perform strategic planning and annual budgeting. However, these non-GAAP financial measures are presented for supplemental informational purposes only, should not be considered a substitute for or superior to financial information presented in accordance with GAAP, and may be different from similarly titled non-GAAP financial measures used by other companies. As such, you should consider these non-GAAP financial measures in addition to other financial performance measures presented in accordance with GAAP, including various cash flow metrics, net loss and our other GAAP results.

The table presents a reconciliation of net loss, the most directly comparable GAAP measure, to EBITDA and Adjusted EBITDA.

APPENDIX 1

Non-GAAP Financial Measures cont'd

The following table presents a reconciliation of net loss, the most directly comparable GAAP measure, to Adjusted (loss) profit from ordinary activities after tax.

\$M	Year ended December 31,		
	2022	2023	
Net loss	(91.6)	(28.2)	
Stock-based compensation	34.7	38.5	
Form 10 transaction costs	3.8	_	
Acquisition and integration costs	11.9	-	
Workplace restructuring costs (1)	_	4.0	
Write-off of obsolete inventory (2)	_	0.9	
Adjustment in connection with membership benefit (3)	_	(2.2)	
Amortization attributable to intangible assets in connection with acquisitions	8.6	8.7	
Warehouse relocation costs	_	0.1	
Gain on revaluation of contingent consideration	(5.3)	_	
Adjusted (loss) profit from ordinary activities after tax	(37.9)	21.9	

Adjusted (loss) profit from ordinary activities after tax

Adjusted (loss) profit from ordinary activities after tax is defined as net loss, excluding (i) stock-based compensation, (ii) Form 10 transaction costs, (iii) acquisition and integration costs, (iv) gain on revaluation of contingent consideration, (v) workplace restructuring costs, (vi) inventory write-off, (vii) adjustment in connection with membership benefit, (viii) warehouse relocation costs and (ix) amortization attributable to intangible assets in connection with acauisitions. The above items are excluded from net loss because these items are non-cash in nature, or because the amount and timing of these items are unpredictable, are not driven by core-results of operations and render comparisons with prior periods and competitors less meaningful. This non-GAAP financial measure is presented for supplemental informational purposes only, should not be considered a substitute for or superior to financial information presented in accordance with GAAP, and may be different from similarly titled non-GAAP financial measures used by other companies. As such, you should consider this non-GAAP financial measure in addition to other financial performance measures presented in accordance with GAAP, including various cash flow metrics, net loss and our other GAAP results.

(1) Relates to workplace restructuring costs in connection with the workplace restructure announced on January 12, 2023

(2) Relates to the write-off of raw materials that have no alternative use to the Company following the decision to halt development

(3) Relates to an adjustment recorded in the current period to reduce product costs recorded to cost of revenue in connection with the discontinuation of certain battery related membership benefits

Note: Tables may not add due to rounding



Disclaimer

This document dated 30 May 2024 (Australia), May 29, 2024 (U.S.) has been prepared by Life360, Inc. (ARBN 629 412 942) ("Company") and is provided for information purposes only. It contains summary information about the Company and its activities and is current as of the date of this document. It should be read in conjunction with the Company's periodic and continuous disclosure announcements filed with the Australian Securities Exchange and the U.S. Securities and Exchange Commission ("SEC"), available at www.asx.com.au and www.sec.gov, respectively.

This document does not constitute an offer, invitation, solicitation or recommendation with respect to the purchase or sale of any security in the Company nor does it constitute financial product advice. This document is not a prospectus, product disclosure statement or other offer document under Australian law, the federal laws of the United States or under any other law. This document has not been registered or approved by regulatory authorities in any jurisdiction. This communication is restricted by law; it is not intended for distribution to, or use by any person in, any jurisdiction where such distribution or use would be contrary to local law or regulation.

The information contained in this document is not intended to be relied upon as advice or a recommendation to investors and is not intended to form the basis of any investment decision in the Company's securities. The information does not take into account the investment objectives, financial situation, taxation situation or needs of any particular investor. An investor must not act on the basis of any matter contained in this document but must make its own assessment of the Company and conduct its own investigations and analysis. Investors should assess their own individual financial circumstances and consider talking to a financial adviser, professional adviser or consultant before making any investment decision.

Past performance is not indicative of future performance and no guarantee of future returns is implied or given. Nothing contained in this document nor any information made available to you is, or shall be relied upon as, a promise, representation, warranty or guarantee as to the past, present or the future performance of the Company.

Certain statements in this document constitute forward-looking statements within the meaning of the Private Securities Litigation Reform Act of 1995, Section 27A of the Securities Act of 1933, as amended, and Section 21E of the Securities Exchange Act of 1934, as amended (the "Exchange Act"). Statements that are not historical in nature, including the words "anticipate", "expect", "suggests", "plan", "believe", "intend", "estimates", "targets", "projects", "should", "could", "would", "may", "will", "forecast" and other similar expressions are intended to identify forward-looking statements. These forward-looking statements include, but are

not limited to, statements regarding: the Company's growth strategy and business plan and the Company's ability to effectively manage its growth and meet future capital requirements; the Company's expectations regarding future financial performance, including its expectations regarding its revenue, revenue growth, adjusted EBITDA, and operating cash flow, and the Company's ability to achieve or maintain future profitability; the Company's ability to further penetrate its existing member base, maintain and expand its member base and increase monetization of its member base; the Company's ability to expand internationally and the significance of its global opportunity; the Company's ability to anticipate market needs or develop new products and services or enhance existing products and services to meet those needs; and the Company's ability to increase sales of its products and services. Such forwardlooking statements are prediction, projections and other statements about future events that are based on current expectations and assumptions and, as a result, involve known and unknown risks, uncertainties, assumptions and other important factors, many of which are beyond the control of the Company and which may cause actual results, performance or achievements to differ materially from those expressed or implied by such statements. Forward-looking statements are provided as a general guide only, and should not be relied on as an indication or guarantee of future performance. They can be affected by inaccurate assumptions we might make or by known or unknown risks or uncertainties. Given these uncertainties, recipients are cautioned to not place undue reliance on any forward-looking statement. Forward-looking statements speak only as of the date they are made. Subject to any continuing obligations under applicable law the Company disclaims any obligation or undertaking to disseminate any updates or revisions to any forward-looking statements in this document to reflect any change in expectations in relation to such forward-looking statements or any change in events, conditions or circumstances on which any such statement is based.

This document contains unaudited financial information for the Company that has been prepared by the Company's management. The Company's results are reported under US-GAAP. Investors should be aware that certain financial data included in this presentation including EBITDA, Adjusted EBITDA, and Adjusted (loss) profit from ordinary activities after tax are "non-GAAP financial measures" within the meaning of Regulation G of the Exchange Act. This document also contains certain operating metrics such as annualized monthly revenue (AMR), average revenue per paying circle (ARPPC), monthly active users (MAU) and Paying Circles which the Company uses internally in assessing its own operating performance and making operating decisions and which the Company believes are useful to investors and analysts as a supplement to its GAAP and non-GAAP financial information for analyzing operating performance and identifying operating trends in the Company's business. These metrics may be calculated differently from, and therefore may not be directly comparable to, similarly titled measured use by other companies. Additional information regarding these metrics is cluded in the Company's heretor reflected in subsequent Quarterly Reports on Form 10-Q and other filings with the SEC.

All values are stated in US dollars unless otherwise stated.